

DA2200 Stereo Mixer Amplifier



Features

- ▶ Fashionable design, high-end and elegant.
- There are three kinds of music connection mode selection, support the infrared remote control operation.
- > System can be extended by adding mixer or mixer amplifier.
- Pluggable microphone / linear input / output terminal.
- ➢ 3 input interfaces and 2 output interfaces.
- > Adjustment of treble and bass output.
- Output line can be configured.
- Support Bluetooth 4.1 is equipped; loss-less music playing with no delay.
- Remote control can be configured.
- ▶ Local music source: USB, Bluetooth 4.1, FM, line 1 and line 2
- Priority: EMC > Alarm > Bell> MIC1, MIC2, MIC3, MIC4> Local source.
- With signal output indicator, protection design of clipping, short circuit and high temperature protection.
- ➤ Support RS-485 communication interface.
- With microphone feedback suppression function



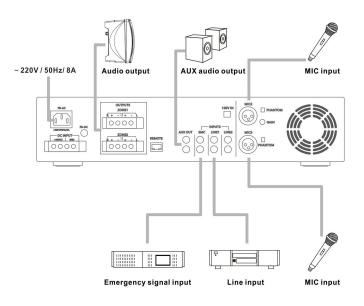
Description

DA2200 has 2 zone stereo output, 2 stereo audio inputs, 1 RCA output with USB, Bluetooth, Tuner and AB Zone. Its RMS power is $2x2 x200 @4 \Omega$ or $2x2x50W @ 8\Omega$. It is applicable to school, gymnasium, plaza, park,train station and airport and so on.

Specification

Terms	Parameters
Rated output power (EIA J THD=1%1Khz) RMS	4x100 W 4 Ω
Input sensitivity	MIC:5mV , 100V -IN: 100V, AUX、EMC:300mV
Signal to noise ratio	MIC:≥70dB, AUX、EMC:≥80dB
Frequency response	20Hz-20kHz (±3dB)
Total harmonic distortion	$\leq 1\%$ (1kHz ,1/300 rated power)
Treble and bass tone adjustment	Bass: ±10dB(100Hz) Treble:±10dB (10Hz)
Voltage	~220V / 50Hz/ 8A
Product size	98×420×335mm

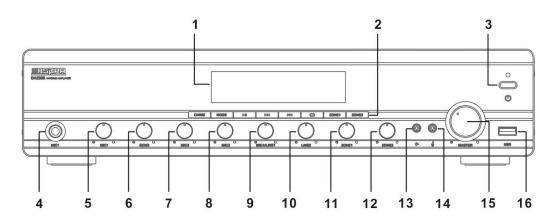
Connection Diagram



Professional Audio Manufacturer



Front Panel



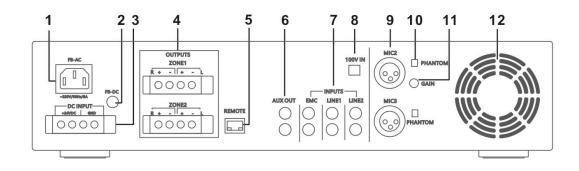
- 1. Display area
- 2. Button area
 - CHIME: Chime button
 - SIREN: Alarm button
 - : Play/pause
 - **H** : The previous one
 - **H** : The next one
 - MODE: Press MODE to switch
 - between USB , FM and Bluetooth
 - ZONE1: Zone 1
 - ZONE2: ZONE2
- 3. OFF/ON (The light-up indicates "on")
- 4. Mic interface

- 5. Mic1 adjustment
- 6. ECHO
- 7. Mic 2 adjustment
- 8. Mic 3 adjustment
- 9. Mic 4 /line input 1 adjustment
- 10. Line input 2 adjustment
- 11. Zone 1
- 12. Zone 2
- 13. Bass adjustment
- 14. Treble adjustment
- 15. Master volume adjustment
- 16. USB interface

Professional Audio Manufacturer



Rear Panel



- 1. Power interface: (220 V/50Hz/8A)
- 2. Fuse
- 3. DC input
- 4. Amplifier output interface
- 5. RS 485 interface
- 6. Line output interface

- 7. Input of EMC, LINE 1 and LINE 2
- 8. 100V input
- 9. MIC2, MIC3 balanced input
- 10. Phantom power switch:48V
- 11. Gain adjustment
- 12. Fan

Professional Audio Manufacturer